Jeum



# DMG80480T043\_A5WTC


Features:

- Based on T5L1, running DGUS II system, industrial grade.
- 4.3-inch, 800\*480 pixels resolution, 16.7M colors, IPS-TFT-LCD, wide viewing angle.
- Capacitive touch screen.
- With built-in speaker, LED lamp and Photosensitive sensor.
- Anti-UV, with conformal coating, With shell.



## 1. Hardware and interface

# 1.1Hardware interface



Hardware interface

Professional, Creditable, Successful

#### 1.2 Interface description

DWIN

	Name	Description
1	T5L1 ASIC	Developed by DWIN. Mass production in 2019,1MBytes Nor Flash on the chip, 512KBytes used to store the user database. Rewrite cycle: over 100,000 times
2	LCM interface	FPC40_0.5mm, RGB interface
3	CTP interface	6Pin_0.5mm, IIC interface
4	User interface	8Pin_3.81mm socket for power supply and serial communication. Download rate(typical value): 12KByte/s
5	Flash	16MBytes NOR Flash, for fonts, pictures and audio files. Rewrite cycle: over 100,000 times
6	Speaker	Onboard speaker. Power: 2W
7	RTC	Super-capacitor for power supply. Accuracy: about 20PPM. It can work normally for 30 days after power failure
8	SD interface	FAT32. Download files by SD interface can be displayed in statistics. Download rate: 4Mb/s
9	PGT05 interface	When product crashes by accident, you can use PGT05 to update DGUS kernel and make the product return to normal
		. 65
	Lecc	notocies

**DWIN Technology** 

## 2. Specification parameters

#### 2.1 Display parameters

DWIN

LCD Type	IPS, TFT LCD
Viewing Angle	Wide viewing angle, 85°/85°/85° (L/R/U/D)
Resolution	800×480 pixels (0°/90°/180°/270°)
Color	24-bit 8R8G8B
Active Area (A.A.)	-
View Area (V.A.)	93.20mm (W) ×55.76mm (H)
Backlight Mode	LED
Backlight Service Life	>30000 hours (Time of the brightness decaying to 50% on the condition of continuous working with the maximum brightness)
Brightness	270nit
Brightness Control	0~100 grade (When the brightness is adjusted to 1%~30% of the maximum brightness, flickering may occur and is not recommended to use in this range)
Note: Long time display	, of high contrast still image over 30 minutes may lead to display residual

Note: Long time display of high contrast still image over 30 minutes may lead to display residual shadow, please use screen saver to avoid this problem.

#### 2.2 Touch parameters

Туре	CTP (Capacitive touch panel)
Structure	G+G structure with surface cover of Asahi tempered glass
Touch Mode	Support point touch and drag
Surface Hardness	6H
Light Transmittance	Over 90%
Life	Over 1,000,000 times touch

#### 2.3 Serial interface parameters

	UART2: RS232							
Mode	UART4: RS232(Only available after OS configuration)							
	UART5: RS485(Only ava	ilable after OS	configuration)					
	Test Condition	Min	Тур	Max	Unit			
Voltage Level	Output 1	-	-5.0	-3.0	V			
voltage Level	Output 0	3.0	5.0	-	V			
	Input 1	-15.0	-5.0	-	V			
	Input 0	-	5.0	15.0	V			
Baud Rate	3150~3225600bps, typic	al value of 1152	200bps					
	Test Condition	Min	Тур	Max	Unit			
	Output 1	2.5	5.0	Ð	V			
Voltage Level	Output 0	-	-0.5	-2.5	V			
	Input 1	0	2.5	-	V			
	Input 0	-	-2.5	-0.2	V			
Baud Rate	3150~921600bps, typical	value of 11520	)0bps					
	UART2: N81							
Data Format	UART4: N81/E81/O81/N82)4 modes (OS configuration)							
	UART5: N81/E81/O81/N82) 4 modes (OS configuration)							
Interface table	8Pin_3.81mm Socket;	Interface table 8Pin_3.81mm Socket;						

own of the control of

#### 2.4 Electrical specifications

Rated Power	<5W	
Operating Voltage	6~36V, typical va	alue of 12V
Oneverting Coverent	100mA	VCC=12V, max backlight
Operating Current	40mA	VCC=12V, backlight off

Recommended power supply: 12V 1A DC

#### 2.5 Operating environment

Operating Temperature	-20℃~70℃ (12V @ 60% RH)
Storage Temperature	-30℃~80℃
Conformal Coating	Yes
Operating Humidity	10%~90%RH, typical value of 60% RH
	mologies

**DWIN Technology** 

### 3. Reliability test

# 3.1Electrostatic discharge test

Test temperature: 25°C. Test humidity: 50%RH.

Test process: the product was placed on the test bench to perform contact and air discharge in turn of the serial screen iron frame and display area as shown in Fig.3.1 below. During the experimental process, it was observed whether the screen is dead, black, white, splash, or reboot. According to the experiment results, the performance is in line with the criteria GB/T 17626.2 B level and above.



3.1 Electrostatic discharge test

Discharge Type	Discharge Value	Result
Contact discharge	±6KV	Normal operation
Air discharge	±8KV	Normal operation

#### 3.2 EFT test


Test temperature: 25°C. Test humidity: 50%RH.

Test process: the product was placed on the test bench to perform contact and the smart screen is energized by the power supply coupled with a EFT generator as shown in Fig. 3.2 below. During the experimental process, it was observed whether abnormal reset, display or touch phenomena occurs. According to the experiment results, the performance is in line with the criteria GB/T 17626.2 B level and above.



3.2 EFT test

	3.2 EFT tes	t Cont
Test Item	Test Standard	Result
Power supply	±2KV;100KHz	Normal operation
	hologies	



						_		
B5-	A5+	RX4	TX4	TX2	GND	VIN	Definition	
8	7	6	σ	ω 4ı	2	T	107.00 <u>55.76(Y. A)</u> <u>25.62</u>	
Ĩ.	ä	קי	I	но	P	P		
485-	485+	Input	Output	Untput	GND	Power Input	Description	
Unit		Scale	2	Drawing	Model		96.95	
MM				A 4				
Approval	-	Review		Drawn	DMG804		55.75	
				DWIN	DMG804801043-A5WIC			
Date	,	Date		Date			are the line are are a set of the	
							a is marked	
							is +/-	
				DWIN Technolologies			ed as position reference. is +/-0. 3mm in Dash lines	
1			c	nolologi			s n refer	
				es			ence.	
a0								

4


Professional, Creditable, Successful

#### 4. Packaging & dimensions

4. Fackaying & u									
Form Factor	143.0mm (W)×107.0mm H)×23.0mm (T)								
Installation Dimensions	Positioning hole: 132.95(+0.5mm)×96.95(+0.5mm)								
Net Weight	300g								
Packaging Standar	ds			í,					
Model	Dimensions	Layer	Quantity/Layer	Quantity(Pcs)					
Carton1:	220mm(L)×160mm(W)×47mm (H)	1	2	2					
Carton2:	250mm(L)×200mm(W)×80mm (H)	2	2	4					
Carton3:	320mm(L)×270mm(W)×80mm (H)	-		-					
Carton4:	435mm(L)×335mm(W)×290mm(H)	-		-					
Carton5:	600mm(L)×430mm(W)×290mm(H)	2	15	30					

Disclaimer: the data is for reference only and the information of product design that do not affect performance parameters and utilization is subject to alternation without prior notice.

, and the it is alternation with the iteration with



П		Π				Π				
B5-	A5+	RX4	TX4	RX2	GND	VIN	Definition			
8	7	6	5	4	3 23	H	Pin#	نے ا	23.00	107.00 55.76(V.A) 25.62
<u>I</u>	ä	טי	I	н	o P	P	Туре	Î	6.95 	
485-	485+	Input	Output	Input	Cutmut	Power Input	Description		132.95	143.00 93.20 (V. A)
										96.95
Unit		Scale		Trawing	Model					55.75
MM			л <del>4</del>	-						
Approval		Review		Drawing	DMG80480					
			NTAG		DMG80480T043-A5WTC		Active	1. Loca 2. Unm		
Date	and the second	Date	Dare	Pato			area is	<ol> <li>Location hole</li> <li>Unmarked Tole</li> </ol>		
	-	c	DWIN Technologies				Active area is marked in Dash lines	<ol> <li>Location hole is used as position reference.</li> <li>Unmarked Tolerance is +/-0.3mm</li> </ol>		

4



#### 5. Debugging tools

It is recommended for new users of DWIN smart LCMs to purchase official accessories. For more details, please refer to customer service center.



#### 6. T5L series IC features

(1) Mature and stable 8051 core which is the most widely used with the maximum operating frequency of T5L is up to 250MHz, 1T(single instruction cycle)high speed operation.

(2) Separate GUI CPU Core running DGUS II System:

- High-speed display memory, 2.4GB/S bandwidth.
- 2D hardware acceleration, the decompression speed of JPEG is up to 200fps@1280\*800 and the UI with animation and icons as its main feature is extremely cool and smooth.
- Images and icons stored in JPEG format. Adopt Low-cost 16Mbytes SPI Flash.
- Support CTP or RTP with adjustable sensitivity and maximum 400 Hz touch frequency.
- 1-way 15bit 32Ksps PWM digital power amplifier driver loudspeaker, save power amplifier cost and achieve high signal-to-noise ratio and sound quality restoration.
- 128Kbytes variable storage space for exchanging data with OS CPU Core and memory.
- Support DGUS development and simulation on PC. Support background remote upgrade.

(3) Separate CPU (OS CPU) core runs user 8051 code or DWIN OS system and user CPU is omitted in practical application:

- Standard 8051 architecture and instruction set, 64Kbytes code space, 32Kbytes on-chip RAM.
- 64 bit integer mathematical operation unit (MDU), including 64 bit MAC and 64 bit divider.
- 28 IOs, 4-channel UARTs, 1-channel CAN, up to 8-channel 12-bit A/Ds and 2-channel 16-bit PWM of adjustable resolution.
- Support IAP on-line simulation and debugging with unlimited number of breakpoints.
- Upgrade code online through DGUS system.
- (4) 1Mbytes on-chip Flash with DWIN patent encryption technology ensure code and data security.

(5) Operating temperature ranges from -40  $^{\circ}$ C to +85  $^{\circ}$ C (IC operating temperature customizable from -55  $^{\circ}$ C to 105  $^{\circ}$ C).

DWIN encourages users to design your own customized product based on T5L.

### 7. Revision records

Rev	Revise Date	Content	Editor	
00	2021-01-07	First Edition	ZK	
01	2021-11-04	Upgrade version	Guang Mingxin	
02	2021-12-31	Update flash size, physical drawing and RTC accuracy description	Zheng Yunjia	

Please contact us if you have any questions about the use of this document or our products, or if you would like to

know the latest information about our products:

Customer service Tel: 400 018 9008

Customer service QQ: 400 018 9008

Customer service email: dwinhmi@dwin.com.cn

DWIN Developer Forum: <u>http://forum.dwin.com.cn</u>

1004

Thank you all for continuous support of DWIN, and your approval is the driving force of our progress!

**ر** ۱